ToughSonic® 50 Thread Mount Level Sensor

Windows PC Setup, Waterproof, Multiple Outputs

TSPC-25P Series

TSPC sensors and SenixVIEW software put the power of ultrasonics in your hands. Quickly adjust, optimize, save and clone your setups without calibration!

These sensors are housed in a single small potted enclosure for environmental durability and long life. They mount at a distance from a liquid or solid material and measure distance to the surface. Sensor outputs respond to that measured distance.

Applications exist in many industries, and include pump control, bulk inventory, high/low level alarms, river level for flood detection and much more.



Non-Contact
Ultrasonic
Distance & Level
Measurement

Features

Distance Measurements

- Long range, short dead band
- Continuous and point level
- Water or non-caustic materials
- Adjustable by computer (PC) software, locally or remotely
- Narrow beam with adjustments to optimize performance

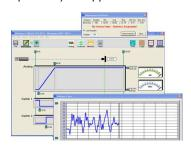
Packaging & Performance

- Survives submersion
- Temperature compensation for improved accuracy
- Short & overload protected I/O
- Adjustable sensitivity
- Rear status indicators (3)

Free Functionality using adjustable interface features like switch hysteresis and time delays to build complete solutions such as pump or material flow controllers. Save cost by eliminating PLCs, delay circuits and time delay relays!

PC Setup Power!

Use SenixVIEW software (see separate data sheet) to select and adjust all interfaces, timing parameters, filters and modes. Then view, analyze or log data to optimize your application.



Flexible configuration means

fewer parts to stock and quick duplication! Application setups can be stored on your PC and later recalled. Using a single inventory part you can quickly clone replacement sensors for any number of applications with re-calibration!

Multiple Outputs

In addition to the model's RS-232 or RS-485 serial data interface there are five simultaneous outputs. All have SenixVIEW configurable features including ranges, target responses and time delays.

Analog Outputs (3)

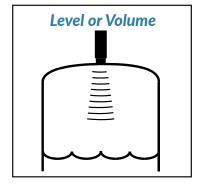
These include voltage (0-10 VDC) and two current loops (4-20 mA sinking and sourcing).

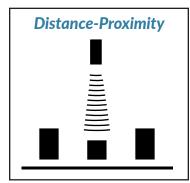
The analog slope can increase or decrease value with distance. The analog output limits can be set any distance, and have user-selected voltage/current values.

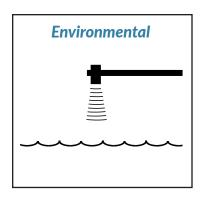
Switches (2)

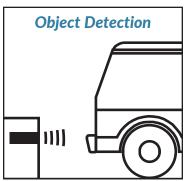
Two switches are SenixVIEW configurable as either "PNP" or "NPN" type (sourcing or sinking). Each has adjustable set point, hysteresis, window, initial conditions, ON delay, OFF delay and loss of target response for ultimate flexibility.

TOUGHSONI(® Tough. Smart. Connected.









Senix((() distance & level sensors

800 677 3649 802 489 7300

10516 Route 116 Suite 300, Hinesburg, VT 05461 USA



Phone: 800 677 3649 or 802 489 7300 FAX: 802 489 7400

Web: senix.com

e-mail: sales@senix.com

ToughSonic® 50 PVC Thread Mounted Level Sensor

Specifications

Optimum Range	33 ft. (10 m)	Max Range	50 ft. (15.2 m)	
Deadband	Typ. < 12 inches (30.3 cm)	Adjustment	SenixVIEW software (included)	
Case Material	PVC, 2-1/2" NPT THD front & rear	Configuration	Stored in non-volatile memory	
Temperature	-40 to 158 F (-40 to 70 C)	Outputs	Five selectable, plus serial data	
Humidity	0 to 100% operating	Transducer	Ruggedized piezoelectric	
Compensation	Temperature compensated	Protection	NEMA-4X, NEMA-6P, IP68	
Resolution	Serial data: 0.0135 in. (0.3438 mm); Analog steps: 4099 (0-10 VDC), 3279 (4-20 mA)mmA)			
Repeatability	Nominal 0.2% of range @ constant temp. Affected by target, distance, environment			
Update Rate	5 Hz (200 ms), SenixVIEW adjustable; affected by SenixVIEW filter selections			
Voltage Output	0-10, 0-5 VDC or PC customized; 10 mA max. (*)			
Current Loop #1	Current sourcing 4-20 mA or SenixVIEW adjustable, max. loop 450Ω (*)			
Current Loop #2	Current sinking 4-20 mA or SenixVIEW adjustable, max. loop 450Ω (*)			
Sinking Switch	150 mA max. @ 40 VDC max., adjustable set point & polarity, fault indication			
Sourcing Switch	150 mA max. @ input voltage, adjustable set point & polarity, fault indication			
RS-232, RS-485	Modbus protocol, 9600-115200 baud (selectable), 8 data bits, 1 stop, no parity			
SYNC feature	Permits up to 32 sensors to operate in close proximity without interaction			
Target Requirements				
Objects	Detects flat or curved objects. Surface must reflect ultrasound back to sensor.			
M D'	Affected by size, shape, orientation of target (sound level reflected back to sensor), environment			
Max. Distance	Restrict use to Optimum Range when using over a wide range of environmental conditions			
Orientation	Flat surfaces should be oriented perpendicular to sensor output beam			
Optical	Unaffected by target color, transparency, light, or other optical characteristics			

Connections

Wire	Description
Brown	10-30 VDC @ 70 mA maximum; Typical: 45 mA @ 24 VDC (**)
Blue	Power and interface common
Violet	0-10 VDC, 0-5 VDC, or SenixVIEW adjustable voltage end values
Green	4-20 mA sourcing (SenixVIEW adjustable current end values)
Orange	4-20 mA sinking (SenixVIEW adjustable current end values)
Black	Sinking ("NPN") or Sourcing ("PNP"), user selected
White	Sinking ("NPN") or Sourcing ("PNP"), user selected
Gray	Serial data connection (depends on model - see model selection)
Yellow	Serial data connection (depends on model - see model selection)
	Brown Blue Violet Green Orange Black White Gray

^(*) Analog outputs share common distance endpoints. Both 4-20 mA outputs share the same adjustable max / min end values. The maximum loop resistance is derated below 15 VDC input voltage.

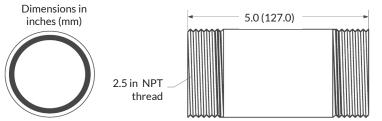
Part Numbers

Model Number	Description
TSPC-25P-485	Analog, switch and RS-485 serial interface (allows addressable multi-sensor networks)
TSPC-25P-485A *	Same as above but with only RS-485 serial data interface *
TSPC-25P-232	Analog, switch and RS-232 serial data interface (PC COM port compatible)
TSPC-25P-232A *	Same as above but with only RS-232 serial data interface *

^{*} Models with "A" suffix have only serial data; Analog & switch outputs, pushbutton and interface LEDs are removed.

Senix also offers interconnection, communications, mounting and display accessories.

Dimensions



Mechanical

Mounting Threads: Lower: 2-1/2 in. NPT Upper: 2-1/2 in. NPT

Attached Cable:

PUR jacket, 6.5ft (2m) long

Weight:

29.1 oz (0.82 kg)

^(**) At default update rate. Output currents not included.